JOIN A TEAMS LIVE EVENT - CUTHBERTSON HIGH SCHOOL

Created By: Technology Services & CHS

This document provides a walkthrough on how to join a Teams live event hosted by a Union County Public School.

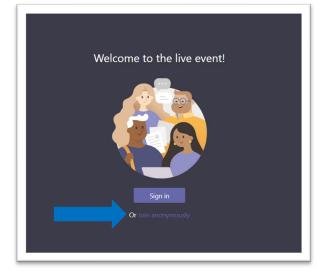
- 1. Navigate to the <u>Cuthbertson High Website</u> Main page and access ANNOUNCEMENTS midway down.
- 2. Click on ANNOUNCEMENTS. Click to join the meeting.

Featured Stories	Quick Links	Announcements
Career and College Promise - Virtual Parent information meeting: Feb. 23 at 6:00 pm with Ms. Watkins, SPCC Career Coach. Bring your questions! Click here the meeting.		
CHS Registration Night Live Event - Join us live online through Microsoft Teams on Mon. Feb. 22 at 6:00 pm for a Registration Q&A event! Use this link to join: https://linyurl.com/CHS-Registration-Night. More information will be shared on Monday.		

- 3. The link will open to Microsoft Teams. As this is public event, credentials are **not** required.
- 4. Click Watch on the web instead

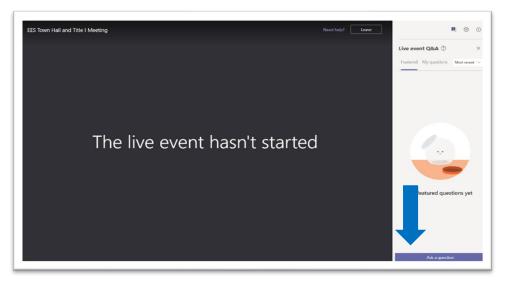


5. Click Join anonymously

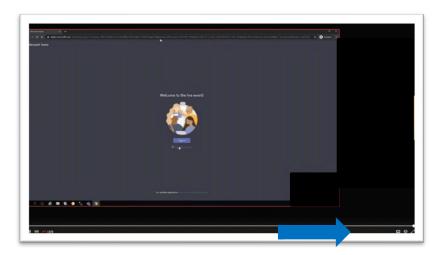


1

6. Wait for the Live Event to start.



- 7. Once the Live Event starts
 - a. Live event Q&A: Post your questions for presenters to answer as directed by the presenter
 - b. Select closed captions if desired (English)



8. A recording of the event will be posted to the website at a later date. Thanks for joining Teams Live for Cuthbertson!

